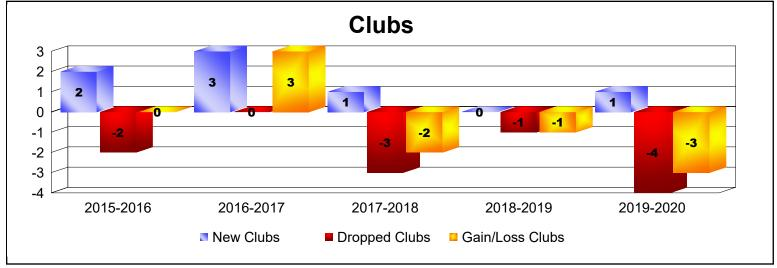
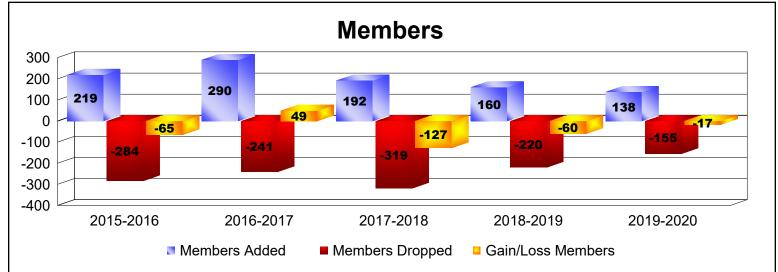
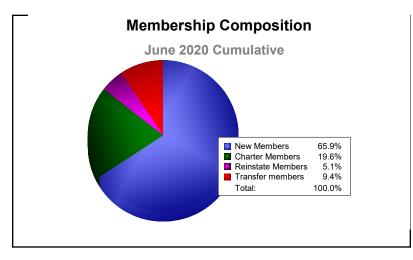
District 4 L5

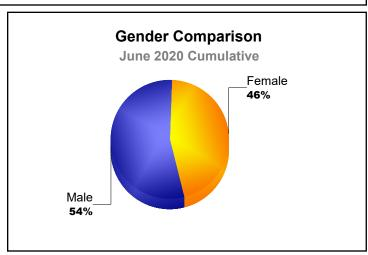
As of June 2020 Cumulative

Year	New Clubs	Dropped Clubs	Gain/ Loss Clubs	New Members	Charter Members	Reinstate Members	Transfer Members	Total Member Added	Total Members Dropped	Gain/ Loss Members
2015-2016	2	-2	0	148	52	7	12	219	-284	-65
2016-2017	3	0	3	189	77	8	16	290	-241	49
2017-2018	1	-3	-2	138	25	9	20	192	-319	-127
2018-2019	0	-1	-1	110	17	23	10	160	-220	-60
2019-2020	1	-4	-3	91	27	7	13	138	-155	-17
Average	1	-2	-1	135	40	11	14	200	-244	-44









MBR0065 Page 1 of 1 7/7/2020 3:49:03AM